INTERNATIONAL JOURNAL OF AGRICULTURE & BIOLOGY ISSN Print: 1560–8530; ISSN Online: 1814–9596 21–0250/2022/27–2–89–98 DOI: 10.17957/IJAB/15.1904 http://www.fspublishers.org



Review Article

Insights into Transgenic Vegetables: Progress and Prospects

Upasana Mohapatra¹, Satyaprakash Barik², Jyoti Prakash Sahoo^{3*}, Laxmipreeya Behera³, Lopamudra Jena⁴, Subhasmita Sahu⁵, Ambika Prasad Mishra⁶, Kailash Chandra Samal³, Swapan Kumar Tripathy³, Devraj Lenka⁷, Mahendra Prasad Das⁸, Pranaya Pradhan⁹ and Narayan Panda¹⁰

¹Department of Plant Biotechnology, University of Agricultural Science, GKVK, Bengaluru – 560065, India

²Department of Agriculture and Allied Sciences, CV Raman Global University, Bhubaneswar – 752054, India

³Department of Agricultural Biotechnology, Odisha University of Agriculture and Technology, Bhubaneswar – 751003, India

⁴Faculty of Horticulture, Bidhan Chandra Krishi Viswavidyalaya, Mohanpur, Nadia - 741252, India

⁵College of Agriculture, Odisha University of Agriculture and Technology, Bhubaneswar – 751003, India

⁶Department of Soil Science, Faculty of Agriculture, Sri Sri University, Cuttack - 754006, India

⁷Department of Plant Breeding and Genetics, Odisha University of Agriculture and Technology, Bhubaneswar – 751003, India

⁸Department of Vegetable Science, Odisha University of Agriculture and Technology, Bhubaneswar – 751003, India

⁹Department of Nematology, Odisha University of Agriculture and Technology, Bhubaneswar – 751003, India

¹⁰Department of Soil Science and Agricultural Chemistry, Odisha University of Agriculture and Technology, Bhubaneswar – 751003, India

*For correspondence: jyotiprakashsahoo2010@gmail.com

Received 27 February 2021; Accepted 12 November 2021; Published 28 February 2022

Abstract

Vegetables play a significant role in the daily diet of human being as they contain essential vitamins, minerals, dietary fibres, and key phytochemical compounds that help to enhance human health, good vision and a minimum risk of heart chronic diseases. Geographical region and local traditions differ widely with the intake of vegetable supplements to the diet. The production of vegetables suffers from abiotic and biotic stress responses. To enhance the host plant resistance or tolerance against these stresses and enrich the vegetables with prolonged shelf-life, high nutritional status, it is essential to produce genetically modified vegetables. In the 21st century, genetically modified transgenic vegetable crops have a major contribution to food and nutritional security. This study explores the potential prospects of the global vegetable scenario and the methods to develop genetically engineered vegetable crops by transgenic technologies. © 2022 Friends Science Publishers

Keywords: GM Vegetables; Transgenic plant; Biosafety; Food safety

Introduction

The alarming population growth, global warming, continued overexploitation of natural resources have led to severe threats to food security. Innovative product development and improved sustainable farming methods can bridge the massive gap of food scarcity from limited natural resources (Ashraf and Akram 2009). Traditional breeding has a limited scope; instead, it can be tackled within the realm of genetic engineering (Brookes and Barfoot 2015). Transgenic technology is used to deploy the gene(s) of interest either from the primary gene pool or even unrelated organisms and deliver to the host plant genome with the desired trait expression (Alsadon et al. 2021). Vegetables are significant sources of essential nutrients for human health. Besides, it serves as a source of income, and as such, its cultivation is economically viable owing to the short cropping period and prime demand in each household.

Thus, the vegetable sector has significantly improved human health, livelihood and the economy of a country.

However, the pace of crop improvement is much slower in vegetables than what has been achieved in cereals. Farmers stress upon optimal yield coupled with resistance to biotic and abiotic stresses, while the products' appearance, nutritional value, quality, and shelf-life are of paramount importance in turns of consumers' perspectives (Dias and Ryder 2011). Vegetables are the most perishable food items. Hence, there is a need to re-orient the breeding strategy in vegetable crops for ease in cultivation and meet the requirement of marketing and general consumption (Dias and Ryder 2011). One important strategy to mitigate the shortage of nutrients is bio-fortification which makes zinc, iron, carotenoids and provitamin-A breeding extremely vital (Hotz and McClafferty 2007). In combination with the knowledge available about genes and their properties, plant biotechnologists can develop various genetically modified

To cite this paper: Mohapatra U, S Barik, JP Sahoo, L Behera, L Jena, S Sahu, AP Mishra, KC Samal, SK Tripathy, D Lenka, MP Das, P Pradhan, N Panda, (2022). Insights into transgenic vegetables: progress and prospects. *Intl J Agric Biol* 27:89–98

vegetable crops using plant transformation protocols. This can solve the issue of the most difficult biotic and abiotic limitations faced by farmers worldwide. In this review, the global scenario of vegetables and the strategies for genetic modification using transgenic technology are elaborated with its prospects.

Global vegetable production scenario

Vegetables are cultivated on diverse land and climate on both small and large scales around the world. Over the last decade, the world's vegetable production has undergone a considerable increment accounting for a turnover of about 3% annually (FAOSTAT Database 2013). The total vegetable production around the globe reached 1 billion tons in 2011 (FAOSTAT Database 2013). From 52.7 million ha, Asia has produced 671 million tons of vegetables and has covered a share of about 74.7% of the total vegetable production across the globe. Among the countries in the world, China is the largest producer of vegetables, sharing 50% of global export (FAOSTAT Database 2013). A survey on different countries in which vegetable crops are cultivated for the year 2017-2018 revealed that China has the prominent area of vegetable growing, which is 19.96 million ha, followed by India, which has 1.02 million ha (Fig. 1). Suppose the production and consumption (Fig. 2) of vegetable crops is considered in 2017-2018. In that case, China stands for the first position, followed by India, the USA, Turkey, Russia, Nigeria, Vietnam, Mexico, Egypt and Iran. This analysis revealed that vegetables are the most important crops that need to be addressed for more cultivation and production (Vasileva and Dinev 2021). Global vegetables cultivated on arable land are grown at 31% (Fig. 3) per year, followed by fiber crops, fruits, cereals, root crops, and pulses (FAOSTAT Database 2013). India stands second in the list of vegetable-producing countries, but it represents six times lower than China.

Nevertheless, in the last three decades, India has made remarkable progress on the agricultural point of view. Potato is ranked first (Fig. 4), subsequently followed by other essential vegetable crops, such as cabbage, cauliflower, tomato, brinjal and onion. Among a total of 1,596 high-yielding varieties and horticultural crop hybrids, 485 are vegetables alone. In both developed and developing countries, the quick adoption of transgenic crops reflects the multiple advantages gained by all classes of farmers, enabling commercial cultivation of transgenic crops (James 2015). This favourable adoption rate is the norm, giving both small and large farmers and consumer's resilience, longevity and significant benefits. According to the ISAAA (International Service for the Acquisition of Agri-biotech Applications) GM approval database, the highest number of major GM vegetable crop events is approved by the USA. followed by Canada, Australia and New Zealand (ISAAA 2021). Maximum crop events are approved for potatoes, followed by tomatoes and minor events approved for




Fig. 1: Area (Million ha) under vegetable cultivation across vegetable growing countries (Statistica 2021)

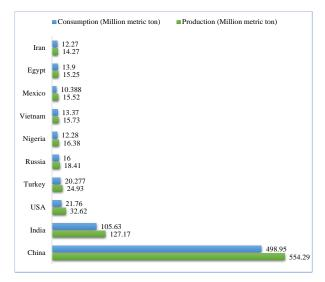


Fig. 2: Production and consumption of vegetables across some vegetable growing countries (Statistica 2021)

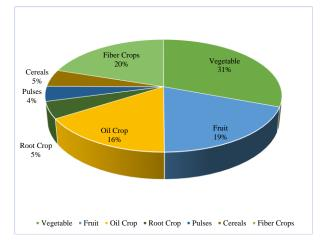


Fig. 3: Global vegetable cultivated on arable land as compared to other crops (Statistica 2021)

eggplant globally. Recently only one event has been in progress in Canada for genetically modified eggplants. According to the same GM approval database of ISAAA,

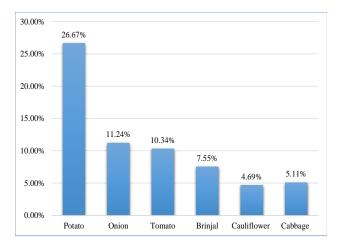


Fig. 4: Important vegetables cultivated in India (Vegetable Statistics 2021)

for commercial traits in GM vegetables, the events are approved in more numbers for potatoes followed by tomatoes and eggplants (ISAAA 2021).

Need of the transgenic vegetable production

By the end of this century, the dramatic global climate change would lead the way towards an increase of surface air temperature of about 1.8-4.0°C, thereby increasing the frequent occurrence of extreme climate events such as droughts, heat, floods and cold waves (Pimentel et al. 1997). Global climate change, resulting in high temperature increases and severe weather conditions has a significant adverse impact on diverse horticultural crops so also nutritional security provided by them which, in turn, hampers sustainable farm revenue. Therefore, considering and promoting adaptation measures is very important by implementing acceptable cultural strategies such as differential crop growing times, use of resistance varieties, regular crop rotation, adequate irrigation and drainage facilities. Identification of the resistance gene (s) and the QTLs (quantitative trait loci) for resistance towards biotic and abiotic stresses will overcome the problems of resolving the issues associated with biotic and abiotic stresses. Usually, plants become infested with pathogens and pests. Sometimes, dramatic reduction in yield has been recorded by several bacteria, fungi and viruses; those are well known to cause different plant diseases.

In the world, there are more than 70,000 insect species, 10 percent of which are considered serious pests (Pimentel *et al.* 1997). Despite of the ubiquitous use of pesticides, varied diseases, insects and weeds have continued the crop yield reduction that is close enough to 40 percent (Tarafdar *et al.* 2014). Several pre-harvest crop losses comprised of 15% from insect pests, diseases covering 13% while 12% noted from weeds (Pimentel *et al.* 1997). Vegetables are quite sensitive and difficult as

compared to that of field crops because of their frequency of production, disease and pests. Climate change, a growing population and slow growth have led to major challenges for the population. By 2025, the entire population around the globe is expected to reach about 8.5 billion. A major problem is feeding the rising population with inadequate land, water and limited natural resources. Several works have been carried out via conventional breeding programmes in the production of novel crop cultivars, but they are quite slow-going processes consuming of about 8-10 years of time or more. The parental gene and the recipient's origin and life serve as the deciding factor for the time taken in order to pass the desired gene into the crop plants (Jauhar 2006). The secondary and tertiary gene pool consists of some wild crops and landraces, which are rich gene pools for several agronomic characteristics such as resistance to diseases or pests whose genes can be used for improvement. However, between donor and crop species, pre and post fertilization barriers may impede sexual hybridization which can worsen the issue of alien gene transmission (Jauhar 2006). In such instances, the integration of a certain characteristic by conventional means may not even be possible because a suitable donor may not be available. Genetic engineering technology therefore gives access, leaving aside the limitations of sexual compatibility to a broader gene pool.

Timeline of development and the current global status of transgenic vegetables

In 1994, the first transgenic vegetable approved to be cultivated commercially in the United States was the FlavrSavr tomato (Bruening and Lyons 2000). *Bt* potato (AMFLORA potato) resistant to insect pests and squash and papaya virus-resistant was subsequently approved for commercial cultivation. *Bt* brinjal was also approved for commercial production in Bangladesh for the first time on October 30, 2013. The timeline of transgenic vegetable production and development is indexed in Fig. 5, which indicates the importance of transgenic vegetable for commercialization. In United States, the transgenic bruise-resistant potato cultivar has got approval in November 2014.

Potatoes are the world's fourth most significant food staple that plays a major role in strengthening the food security of Asian countries for instance China covering 6 million ha of potatoes, 2 million ha of potatoes covered in India whereas Bangladesh is having 0.5 million ha of potatoes. During the commercialization of transgenic technology in early 20 years (1996–2015), the required commitment of transgenic technology for the wellbeing of agriculture sector has been noted to be fulfilled satisfactorily (Qaim 2016). Transgenic crops have paved a way for significant economic, social, agricultural, health and environmental benefits not only to farmers but also to the society as a whole (Areal *et al.* 2013).

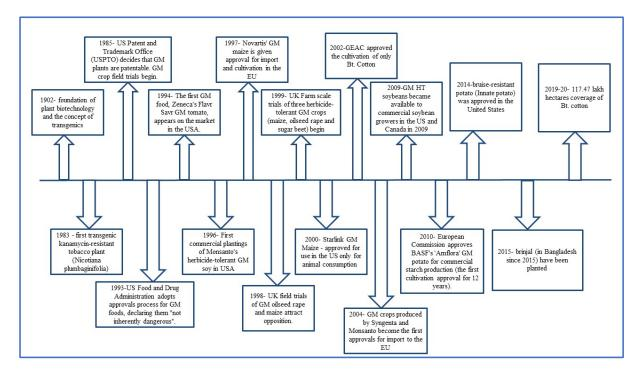


Fig. 5: Timeline of transgenic vegetable production and development

Criteria for trait selection for development of transgenic vegetable

An important approach to crop improvement is transgenic manipulation. Through different viewpoints, there are several biosafety issues associated with transgenic crops. However, by carefully selecting crops, their traits, techniques along with government policies, transgenic crops can be produced as well as implemented under the purview of biosafety standards to attain global agricultural goals. During the transgenic improvement of crop varieties, the following points should be considered.

Presence of wild relatives and vegetable landraces

Interbreeding between crop cultivars and their wild relatives may sometimes lead to pollen leakage. This poses a possibility for escape of transgene to wild relatives where genetically engineered crops are raised in crop origin or diversity centers. It is difficult to predict the accurate effects of such transgene escape on biodiversity and will be dependent on the characteristics bestowed by the transgenes as well as the climate. Keeping an eye on the poor consequences of transgenic escape, these modified crops are not authorized for commercial release in areas where wild relatives are being developed. Since India is considered to be one of the major centers of crop biodiversity, prioritization of transgenic development is needed. In transgenic crops, on the other hand, sufficient countermeasures should be implemented to avoid transgene escape.

Breeding behavior of vegetables

From the perspective of transgene motion, the biology of the crop plant presumes significance. The possibility of issue of escape of transgene in the case of plants propagated asexually such as pointed gourd, potato and sweet potato is wisely reduced. Similarly, restricted transgene movement has been found in the case of crops such as tomato, eggplant, peas, etc. which are highly autogamous or do self-pollination. In comparison, it presents severe challenges to prevent transgenic movement in crops such as maize, pearl millet, mustard etc. which exhibit allogamy or cross-pollination. Thus, crop choice from the transgene movement viewpoint would be propagated vegetative > autogamous > allogamous. Biotechnology provides new means of altering crop breeding activity and thus enables successful options for resolving transgenic movement concerns.

Achievements in transgenic vegetable approach

Enhancing shelf-life period of vegetables

The use of antisense RNA technology using the 1aminocyclopropane-1-carboxylic acid deaminase gene that reduces 1-aminocyclopropane-1-carboxylic acid to ethylene and contributes to maturation and the suppression of the polygalacturonase enzyme that naturally takes place in the cell walls and induces vegetable and fruit softening (Gerszberg *et al.* 2015), which are two means to raising the shelf-life of vegetable crops. The first approved transgenic vegetable for commercial sale, FlavrSavr tomato, produced

TE 1 1 1 TE	C .1	• •		• 1• . 11
Table 1: Transgenes	for the	improved	storage per	10d in vegetables
rubic re ritanogeneo	ioi une	mprovea	biorage per	iou in regetuoies

Target Gene	Target Trait	Crop	Reference
β -Glucuronidase, Pectin methylesterase, Polygalacturonase	Storage shelf-life, juice viscosity	Tomato	Powell <i>et al.</i> (2003); Moon and Callahan (2004)
β-Glucuronidase and Deoxyhypusine synthase, Polygalacturonase and expansin	Storage shelf-life, Postharvest softening delaying and senescence	Tomato and Pea	Kalamaki <i>et al.</i> (2003); Powell <i>et al.</i> (2003); Xiong <i>et al.</i> (2005); Ruma <i>et al.</i> (2009)
ACC synthase	Enrichment in production of Ethylene	Pea and Tomato	Romagnano (2008)
Deoxyhypusine synthase	Senescence, male sterility and	Tomato and Pea	Wang et al. (2005)
Pectin methylesterase	Postharvest softening delaying Juice viscosity enrichment and reduction	Tomato and Pea	The large t al. (1996)
I centi incurytesterase	in pectin hydrolysis	Tomato and Tea	maxui ei ul. (1996)
hpRNAi ACO1 gene, LeERF1 and Nr gene overexpression	Low ethylene production, less sensitivity to ethylene, longer shelf life	Tomato and Pea	Ciardi <i>et al.</i> (2000); Li <i>et al.</i> (2007); Behboodian <i>et al.</i> (2012)
S-adenosylmethionine decarboxylase proenzyme	Lycopene content increment and increase in fruit juice quality	Tomato and Pea	Bapat <i>et al.</i> (2010)

Table 2: Transgenes for high nutritional quality in vegetables

Target Gene	Target Trait	Crop	Reference
Chalcone isomerase, S1MYB12	Flavonoid enrichment, solid soluble	Tomato	Ballester et al. (2010); Maligeppagol
	content, fruit color enrichment		et al. (2013)
SIAco3b, L-Galactono-1,4-lactonedehydrogenase	Carboxylic acids and Ascorbic acid	Tomato	Garza et al. (2007); Morgan et al.
	content enrichment		(2013)
Lycopene b-cyclase, Phytoene desaturase, Phytoene synthase	Increase in beta-carotene and lutein	Tomato	Rosati (2000); Fraser et al. (2002)
SAM decarboxylase, Phytoene synthase, ySAMdc; spe-2	High lycopene, improved juice	Tomato	Mehta et al. (2002); Kisaka and Kida
	quality, β - carotene		(2003); Singh et al. (2015)
GaIUR, scax	Vitamin C and Calcium content	Carrot, Lettuce	Park and Kang (2004); Lim et al.
			(2008); Singh et al. (2015)
Or, Pr, MYB, Ore, IbMYB1	β - carotene, Anthocyanin	Cauliflower	

by Calgene in Davis, California, was attempted for a delayed ripening trait. However, the fruits remained firm after harvest. Some transgenic vegetables with enhanced shelf-life periods are indexed in Table 1 along with the target genes.

Improvement in quality and nutritional value of vegetables

Most individuals in developing countries suffer from micronutrient deficiency. This is one of the most significant risk factors that impact human health and the root cause of most illnesses. So, there has always been a need to combat such a deficiency problem more wisely. The use of recombinant DNA technology can now produce transgenic crops with improved nutritional value. Modifying plant nutritional value by transgenic technology can be accomplished by improving the purity, structure and nutrient (protein, carbohydrate and fatty acid along with antioxidants) levels of different crops (Gerszberg et al. 2015). A significant output of the transgenic approach for advanced nutritional value is golden rice to combat vitamin A deficiency. In addition, genes have been identified associated with superior fruit quality and nutritional value of vegetables (Table 2).

Transgenic vegetables for abiotic and biotic stress tolerance

The environmental stresses, referred to as abiotic stresses, most often led to a decrease in the growth and productivity of vegetable crops below optimum levels. Furthermore, abiotic stresses most often cross-talk, showing the result of an expected deficit of cellular water; also known as osmotic stress effects (Nandhakumar et al. 2020). These contribute to the minimization of cell turgor osmotic potential and retention. Till now, significant steps have been taken by the researchers for the identification and utilization of transgenes for combating several abiotic stresses (Table 3). A significant prospect includes trans-grafting (Kharal et al. 2021), which exploits a genetically engineered climate-resilient genotype as rootstock grafted onto a commercial scion. Trans-grafting has the prospects to widen the traits facilitated by grafting since the advantages acquired from the transgenes can be utilized (Kharal et al. 2021). Thus, transgenic DNA free scion could enable the arrival of GE crops into commercial production since the deregulation of every scion cultivar would likely not be obligatory by USA, Turkey, Russia, Nigeria, Vietnam, Mexico, Egypt and Iran. This analysis revealed that vegetables are the most important crops that need to be addressed for more cultivation and production (FAO/WHO 2009; Vasileva and Dinev 2021;). Plant diseases including fungal, bacterial, viral diseases and insect pests pose significant challenges to growth and productivity of vegetables. Therefore, it is essential to target genes for resistance to biotic stress in vegetable crops (Table 4 and 5).

Ethical and biosafety issues for transgenic vegetables

The cultivation of GM crops is consistently increasing (James 2015). With dramatic economic and environmental

Table 3:	Transgenes	for abiotic	stress toler	ance in veg	etables

Crop	Genes Responsible	Target trait	Reference
Bean	P5CS	Drought stress	Chen et al. (2009a)
Tomato	ATHB-7	Drought stress	Mishra et al. (2012)
Potato	StPUB17	Salt stress	Ni et al. (2010a)
Tomato	Choline oxidase	Salt stress	Goel et al. (2011)
Tomato, Brinjal	MtlD	Drought stress	Khare et al. (2010)
Tomato	BcZAT12	Drought stress	Rai et al. (2013)
Tomato	cAPX	Temperature stress	Wang et al. (2006)
Tomato	GlyII	Salt stress	Viveros et al. (2013)
Tomato	SAMDC	Salt, cold and drought	Alcazar et al. (2010)
Tomato	LeERF2	Freezing stress	Zhang et al. (2010)
Tomato, Brinjal	PtADC	Drought stress	Wang et al. (2011)
Tomato	SpMPK1, SpMPK2, SpMPK3	Drought stress	Rai et al. (2013)
Tomato	Osmotin	Cold stress	Patade et al. (2013)
Tomato	MdVHA-B	Drought stress	Hu et al. (2012)
Tomato	CBF1	Cold and drought	Lee et al. (2003)
Tomato	Trehalose-6- phosphate synthase	Drought and oxidative stress	Cortina and Culianez- Macia (2005)
Tomato	HAL1 gene	Salt stress	Gisbert et al. (2000)
Tomato	NHX1	Salt stress	Zhang and Blumwald (2001)
Tomato	Betaine aldehyde dehydrogenase	Salt stress	Jia et al. (2002)
Tomato	Heat shock factor, hsfA1b	Chilling tolerance	Lee et al. (2003)
Tomato	Choline oxidase	Oxidative stress	Park and Kang (2004)
Tomato	sHSP (mitochondrial)	Temperature stress	Nautiyal et al. (2005)
Tomato	CAPX (cDNA)	Heat stress	Wang et al. (2006)
Tomato	Cys-2/His-2 zinc finger protein-TF	Cold stress	Seong et al. (2007)
Tomato	ACC deaminase	flooding stress	Grichko and Glick (2001)

Table 4: Transgenes for resistant to fungal, bacterial and viral disease in vegetables

Target Gene	Target microorganism	Crop	Reference
Endochitinase	Soil-borne fungus	Potato	Lorito et al. (1998)
Lactoferrin, Defensins	Ralstonia solanacearum	Tomato, potato	Gao et al. (2000)
Cathelicidin	Bacteria	Tomato	Jung (2013)
amiR-AV1-3	leaf curl virus	Tomato	Vu et al. (2013)
StPUB1, RB gene	Phytophthora infestans	Potato	Ni et al. (2010b)
Bs2 gene	Bacteria (Xanthomonas spp.)	Tomato	Horvath et al. (2012)
CHIAFP	Botrytis cinerea	Tomato	Chen et al. (2009a)
rep; AC1, TrAP; AC2, REn; AC3, and BC1	Golden mosaic virus	Common bean, Cucurbits	Aragao and Faria (2009)
Coat protein	Cucumber mosaic virus	Tomato	Fuchs et al. (1996)
Replicase	Ringspot virus	Papaya	Kumari et al. (2015)
Coat protein	Cucumber mosaic virus	Cucumber, melon	Nishibayashi et al. (1996)
Coat protein	Ringspot virus	Papaya	Davidson (2006)
N gene	Spotted wilt virus	Tomato	Goldbach et al. (2003)
ScFv antibodies	Cucumber mosaic virus	Tomato	Villani et al. (2005)
ScFv antibodies	Potato virus Y	Potato	Gargouri-Bouzid et al. (2006)
Serine acetyltransferase	Cucumber mosaic virus	Tomato	Stommel et al. (1998)
Stilbene synthase	Phytophthora infestans	Tomato	Thomzik et al. (1997)
Endochitinase	Verticillium dahliae	Tomato	Tabaeizadeh et al. (1999)
Oxalate decarboxylase	Sclerotinia sclerotiorum	Tomato	Kesarwani et al. (2000)
Nonexpresser of PR genes	Tomato Mosaic Virus resistance, bacterial wilt and fusarium wilt	Tomato	Lin et al. (2004)
Thi2.1	Ralstonia solanacearum and Fusarium wilt	Tomato	Chan et al. (2005)
Glucanase	Alternaria solani	Tomato	Schaefer et al. (2005)
Serine or threonine-protein kinase	Xanthomonas campestris pv. Vesicatoria, Cladosporium fulvum	Tomato	Tang et al. (1999)
Glycoprotein	Ralstonia solanacearum	Tomato	Lee et al. (2002)
Magainin	Pseudomonas syringae	Tomato	Alan et al. (2004)
Thi2.1	Ralstonia solanacearum and Fusarium oxysporum	Tomato	Chan et al. (2005)
Cys-2 or His-2 zinc finger protein-TF	Pseudomonas syringae	Tomato	Seong et al. (2007)
Ferredoxin-I protein	Ralstonia solanacearum	Tomato	Huang et al. (2007)
ToMV coat protein	Chimeric Tomato mosaic virus	Tomato	Motoyoshi and Ugaki (1993)
Capsid protein	Delayed disease symptoms	Tomato	Kunik et al. (1994)
CMV satellite RNA	Tolerance to CMV infection	Tomato	McGarvey et al. (1995)
Coat protein	Resistance to infection by CMV-WL and CMV-China	Tomato	Xue et al. (1994)
Nucleoprotein	A hypersensitive response	Tomato	Whitham et al. (1996)
TSWV nucleoprotein	High levels of resistance to Tomato spotted wilt virus	Tomato	Haan et al. (1996)
Capsid protein	Reduced infection of CMV under natural conditions	Tomato	Murphy et al. (1997)
rep protein	Tomato yellow leaf curl virus	Tomato	Brunetti et al. (1997)
Coat protein	CMV	Tomato	Kaniewski et al. (1999)
Coat protein	Physalis mottle tymo virus	Tomato	Vidya et al. (2000)
Truncate replicate gene	CMV stain Ta-8	Tomato	Nunome et al. (2002)
PR genes	ToMV, BW, FW, GLS, BS	Tomato	Lin et al. (2004)
Coat protein	TLCV	Tomato	Raj et al. (2005)
cDNA of RCC2	Botrytis cinerea	Cucumber	Tabei et al. (1998)

benefits, transgenic crops are an essential tool for disease and pest control (Brookes and Barfoot 2015). Transgenic technology caused increased agricultural productivity in developing countries, along with the development of

Table 5: Transgenic vegetables resistant to insect

Target Gene	Target Insect	Crop	Reference
сгуЗа	Leptinotarsa decemlineata	Potato	Alyokhin et al. (2008)
СрТі	Lacanobia oleracea	Potato	Gatehouse et al. (1999)
Alpha-amylase	Callosobrunchus spp.	Pea	Ishimoto et al. (1996)
Kchip LnvRNAi-2214	Insect resistance	Tomato	Tarafdar <i>et al.</i> (2014)
Cry 1b, Cry1Ac, Cry 1Ab	Lepidopteran insects	Okra	Kim et al. (2016)
Bt toxin	Leptinotarsa decemlineata	Tomato	Rhim et al. (1995)
Arginase	Manduca sexta larvae	Tomato	Chen et al. (2009b)
Serine-proteinase	Heliothis obsoleta larvae	Tomato	Abdeen et al. (2005)
Chitinase	Leptinotarsa decemlineata	Tomato	Lawrence and Novak (2006)
Chymotrypsin inhibitor	Spodoptera littoralis	Tomato	Lison <i>et al.</i> (2006)
PR protein	Macrosiphum euphorbiae	Tomato	Goggin et al. (2004)
cry1Ac	Leucinodes orbonalis	Eggplant	ISAAA (2008)

nutritional quality and nutritious foods that also have an increased shelf life. These advantages of GM crops have improved food security for the poverty-stricken people (Parvaiz *et al.* 2012). Thus, GM food promoters are environmentally friendly, pose minor disadvantages to humans' health and are highly beneficial to general farmers (Andreasen 2014). The GM proteins are also being added to the soil through crop residues which may lead to the decline of spraying of pesticides (Godfrey 2000).

However, some GM crops have antibiotic resistance genes and as a result, GM foods face potential adverse health effects (Gilbert 2013). This poses several areas of concern regarding the use of GM crops. There may be the possibility of occasional gene flow from GM crop-to-weed, making the latter resistant to herbicides, which is a major problem for the adoption of GM crops. So, each country must create a solid bio-safety framework for the cultivation and use of GM species. However, specific regulations have been formulated by many advanced countries and few developing countries. The duty of government regulatory agencies should be solely to ensure that there should not be any adverse effect of GM crops on environmental factors and human health (Rigaud 2008).

Conclusion

Several studies reveal that the agronomic and economic benefits associated with GM crops are far-reaching. With the shrinking area under cultivation, the principle of growing productive crop per unit area is an inertial and imperative global phenomenon. In this context, GM crops offer enhanced yield along with reduction in pesticide uses. Transgenic candidate cultivars also proved to be potential for breaking the yield and quality barriers in vegetable crops and hence, can solve food and nutritional security. However, the malnutrition rate has risen to around 20 percent over the past decade, in consonance with the FAO of the United Nations, and is projected to remain constant until 2022. In 2012, over 870 million individuals were officially chronically malnourished, with almost 250 million citizens in India. To address this issue associated with malnutrition, there is an urgent need for a shift to transgenic agriculture.

Author Contributions

JPS and UM planned the first draft and wrote the manuscript. SPB, LB, LJ, SS, APM, MPD, PP and NP checked the grammatical error of the manuscript. SKT, KCS and DL corrected and approved the manuscript.

Conflict of Interest

The authors declare that they have no conflict of interest.

Data Availability

Not Applicable in this paper.

Ethics Approval

Not Applicable in this paper.

References

- Abdeen A, A Virgos, E Olivella, J Villanueva, X Aviles, R Gabarra, S Prat (2005). Multiple insect resistance in transgenic tomato plants overexpressing two families of plant proteinase inhibitors. *Plant Mol Biol* 57:189–202
- Alan AR, A Blowers, ED Earle (2004). Expression of a magainin-type antimicrobial peptide gene (MSI-99) in tomato enhances resistance to bacterial speck disease. *Plant Cell Rep* 22:388–396
- Alcazar R, T Altabella, F Marco, C Bortolotti, M Reymond, C Koncz, AF Tiburcio (2010). Polyamines: Molecules with regulatory functions in plant abiotic stress tolerance. *Planta* 231:1237–1249
- Alsadon A, THI Solieman, MA Wahb-Allah, AA Helaly, AAM Ali, AA Ibrahim, MAO Saad (2021). Heterosis, potency ratio and correlation of vegetative, yield and quality traits in tomato genotypes and their performance under arid region. *Ind J Agric Res* 55:33–41
- Alyokhin A, M Baker, D Mota-Sanchez, G Dively, E Grafius (2008). Colorado potato beetle resistance to insecticides. Amer J Pot Res 85:395–413
- Andreasen M (2014). GM food in the public mind–facts are not what they used to be. *Nat Biotechnol* 32:25–26
- Aragao FJ, JC Faria (2009). First transgenic geminivirus-resistant plant in the field. Nat Biotechnol 27:1086–1088
- Areal FJ, L Riesgo, E Rodriguez-Cerezo (2013). Economic and agronomic impact of commercialized GM crops: A meta-analysis. J Agric Sci 151:7–33
- Ashraf M, NA Akram (2009). Improving salinity tolerance of plants through conventional breeding and genetic engineering: An analytical comparison. *Biotechnol Adv* 27:744–752

- Ballester AR, J Molthoff, RD Vos, BTL Hekkert, D Orzaez, JP Fernández-Moreno, M Ykema (2010). Biochemical and molecular analysis of pink tomatoes: Deregulated expression of the gene encoding transcription factor SIMYB12 leads to pink tomato fruit color. *Plant Physiol* 152:71–84
- Bapat VA, PK Trivedi, A Ghosh, VA Sane, TR Ganapathi, P Nath (2010). Ripening of fleshy fruit: Molecular insight and the role of ethylene. *Biotechnol Adv* 28:94–107
- Behboodian B, ZM Ali, I Ismail, Z Zainal (2012). Postharvest analysis of lowland transgenic tomato fruits harboring hpRNAi-ACO1 construct. Sci World J 2012:1–9
- Brookes G, P Barfoot (2015). GM Crops: Global Socio-economic and Environmental Impacts 1996–2013. PG Economics Ltd., Dorchester, UK
- Bruening G, J Lyons (2000). The case of the FLAVR SAVR tomato. *Calif* Agric 54:6–7
- Brunetti A, M Tavazza, E Noris, R Tavazza, P Caciagli, G Ancora, S Crespi, GP Accotto (1997). High expression of truncated viral Rep protein confers resistance to tomato yellow leaf curl virus in transgenic tomato plants. *Mol Plant-Microb Interact* 10:571–579
- Chan YL, V Prasad, KH Chen, PC Liu, MT Chan, CP Cheng (2005). Transgenic tomato plants expressing an *Arabidopsis thionin* (Thi2. 1) driven by fruit-inactive promoter battle against phytopathogenic attack. *Plant* 221:386–393
- Chen SC, AR Liu, FH Wang, GJ Ahammed (2009a). Combined overexpression of chitinase and defensin genesin transgenic tomato enhances resistance to *Botrytis cinerea*. Afr J Biotechnol 8:5182–5188
- Chen Y, A Wang, L Zhao, G Shen, L Cui, K Tang (2009b). Expression of thymosin α1 concatemer in transgenic tomato (Solanum lycopersicum) fruits. Biotechnol Appl Biochem 52:303–312
- Ciardi JA, DM Tieman, ST Lund, JB Jones, RE Stall, HJ Klee (2000). Response to Xanthomonas campestris pv. vesicatoria in tomato involves the regulation of ethylene receptor gene expression. Plant Physiol 123:81–92
- Cortina C, FA Culianez-Macia (2005). Tomato abiotic stress enhanced tolerance by trehalose biosynthesis. *Plant Sci* 169:75–82
- Davidson SN (2006). The genetically modified (GM) PRSV-resistant papaya in Thailand: A case study for the agricultural biotechnology development in the GMS subregion. New Zealand, Agrifood Consulting International Inc., (AGRICO), USA and ANZDEC Ltd.
- Dias JS, EJ Ryder (2011). World vegetable industry: Production, breeding, trends. *Hortic Rev* 38:299–356
- FAO (2013). Food and Agriculture Organisation of the United Nations, Rome, Italy. Available at: http://www.fao.org. (Accessed on: 11th November 2021)
- FAO/WHO (2009). Principles and methods for the risk assessment of chemicals in food. *Environ Health Criteria* 240:1–34
- Fraser PD, S Romer, CA Shipton, PB Mills, KW Kiano, N Misawa, RG Drake, W Schuch, PM Bramley (2002). Evaluation of transgenic tomato plants expressing an additional phytoene synthase in a fruitspecific manner. *Proc Natl Acad Sci* 99:1092–1097
- Fuchs M, R Provvidenti, JL Slightom, D Gonsalves (1996). Evaluation of transgenic tomato plants expressing the coat protein gene of cucumber mosaic virus strain WL under field conditions. *Plant Dis* 80:270–275
- Gao AG, SM Hakimi, CA Mittanck, Y Wu, BM Woerner, DM Stark, CM Rommens (2000). Fungal pathogen protection in potato by expression of a plant defensin peptide. *Nat Biotechnol* 18:1307–1310
- Gargouri-Bouzid R, L Jaoua, S Rouis, MN Saïdi, D Bouaziz, R Ellouz (2006). PVY-resistant transgenic potato plants expressing an anti-NIa protein scFv antibody. *Mol Biotechnol* 33:133–140
- Garza RIDDL, JF Gregory, AD Hanson (2007). Folate biofortification of tomato fruit. Proc Natl Acad Sci 104:4218–4222
- Gatehouse AM, GM Davison, JN Stewart, LN Gatehouse, A Kumar, IE Geoghegan, JA Gatehouse (1999). Concanavalin A inhibits the development of tomato moth (*Lacanobia oleracea*) and peach-potato aphid (*Myzus persicae*) when expressed in transgenic potato plants. *Mol Breed* 5:153–165

- Gerszberg A, K Hnatuszko-Konka, T Kowalczyk, AK Kononowicz (2015). Tomato (Solanum lycopersicum L.) in the service of biotechnology. Plant Cell Tiss Org Cult 120:881–902
- Gilbert N (2013). A hard look at GM crops. Nat News 497:24-36
- Gisbert C, AM Rus, MC Bolarin, JM Lopez-Coronado, I Arrillaga, C Montesinos, M Caro, R Serrano, V Moreno (2000). The yeast HAL1 gene improves salt tolerance of transgenic tomato. *Plant Physiol* 123:393–402
- Godfrey J (2000). Do genetically modified foods affect human health? Lancet 355:414-414
- Goel D, AK Singh, V Yadav, SB Babbar, N Murata, KC Bansal (2011). Transformation of tomato with a bacterial codA gene enhances tolerance to salt and water stresses. *J Plant Physiol* 168:1286–1294
- Goggin FL, L Jia, G Shah, VM Williamson, DE Ullman (2004). The tomato Mi-1.2 herbivore resistance gene functions to confer nematode resistance but not aphid resistance in eggplant. *Mol Plant-Microb Interact* 19:383–388
- Goldbach R, E Bucher, M Prins (2003). Resistance mechanisms to plant viruses: An overview. *Vir Res* 92:207–212
- Grichko VP, BR Glick (2001). Flooding tolerance of transgenic tomato plants expressing the bacterial enzyme ACC deaminase controlled by the 35S, rolD or PRB-1b promoter. *Plant Physiol Biochem* 39:19–25
- Haan PD, T Ultzen, M Prins, J Gielen, R Goldbach, MV Grinsven (1996). Transgenic tomato hybrids resistant to tomato spotted wilt virus infection. *Tospovir Thrips Flor Veg Crops* 431:417–426
- Horvath DM, RE Stall, JB Jones, MH Pauly, GE Vallad, D Dahlbeck, BJ Staskawicz, JW Scott (2012). Transgenic resistance confers effective field-level control of bacterial spot disease in tomato. *PLoS One* 7:1–9
- Hotz C, B McClafferty (2007). From harvest to health: Challenges for developing biofortified staple foods and determining their impact on micronutrient status. *Food Nutr Bull* 28:271–279
- Hu DG, SH Wang, H Luo H, QJ Ma, YX Yao, CX You, YJ Hao (2012). Overexpression of MdVHA-B, a V-ATPase gene from apple, confers tolerance to drought in transgenic tomato. *Sci Hortic* 145:94–101
- Huang HE, CA Liu, MJ Lee, CG Kuo, HM Chen, MJ Ger, YC Tsai, YR Chen, MK Lin, TY Feng (2007). Resistance enhancement of transgenic tomato to bacterial pathogens by the heterologous expression of sweet pepper ferredoxin-I protein. *Phytopathology* 97:900–906
- ISAAA (2021). GM Approval Database. Available at: https://www.isaaa.org/gmapprovaldatabase/. (Accessed on: 1st November 2021)
- ISAAA (2008). *Bt* brinjal in India. Pocket K 35. International Service for Acquisition of Agri-Biotech Applications, Ithaca, NY
- Ishimoto M, T Sato, MJ Chrispeels, K Kitamura (1996). Bruchid resistance of transgenic azuki bean expressing seed α-amylase inhibitor of common bean. *Entomol Exp Appl* 79:309–315
- James C (2015). Global status of commercialized biotech/GM crops. ISAAA
- Jauhar PP (2006). Modern biotechnology as an integral supplement to conventional plant breeding: The prospects and challenges. Crop Sci 46:1841–1859
- Jia GX, ZQ Zhu, FQ Chang, YX Li (2002). Transformation of tomato with the BADH gene from Atriplex improves salt tolerance. *Plant Cell Rep* 21:141–146
- Jung YJ (2013). Enhanced resistance to bacterial pathogen in transgenic tomato plants expressing cathelicidin antimicrobial peptide. *Biotechnol Bioproc Eng* 18:615–624
- Kalamaki MS, MH Harpster, JM Palys, JM Labavitch, DS Reid, DA Brummell (2003). Simultaneous suppression of LePG and LeExp1 influences rheological properties of juice and concentrates from a processing tomato variety. J Agric Food Chem 51:7456–7464
- Kaniewski W, V Ilardi, L Tomassoli, T Mitsky, J Layton, M Barba (1999). Extreme resistance to Cucumber mosaic virus (CMV) in transgenic tomato expressing one or two viral coat proteins. *Mol Breed* 5:111–119
- Kesarwani M, M Azam, K Natarajan, A Mehtaand, A Datta (2000). Oxalate decarboxylase from *Collybia velutipes*: Molecular cloning and its overexpression to confer resistance to fungal infection in transgenic tobacco and tomato. *J Biol Chem* 275:7230–7238

- Kharal S, AK Shrestha, HN Giri, S Pandey (2021). Vegetable grafting: Methods, uses and opportunities for Nepal: A Review. Agric Rev 42:284–291
- Khare N, D Goyary, NK Singh, P Shah, M Rathore, S Anandhan, Z Ahmed (2010). Transgenic tomato cv. Pusa Uphar expressing a bacterial mannitol-1-phosphate dehydrogenase gene confers abiotic stress tolerance. *Plant Cell Tiss Org Cult* 103:267–277
- Kim YJ, JH Lee, CH Harn, CG Kim (2016). Transgenic cabbage expressing Cry1Ac1 does not affect the survival and growth of the wolf spider, *Pardosa astrigera* L. Koch (Araneae: Lycosidae). *PLoS One* 11:1– 11
- Kisaka H, T Kida (2003). Transgenic tomato plant carrying a gene for NADP-dependent glutamate dehydrogenase (gdhA) from Aspergillus nidulans. Plant Sci 164:35–42
- Kumari S, M Trivedi, M Mishra (2015). PRSV resistance in papaya (*Carica papaya L.*) through genetic engineering: A review. J Appl Hortic 17:243–248
- Kunik T, R Salomon, D Zamir, N Navot, M Zeidan, I Michelson, Y Gafni, H Czosnek (1994). Transgenic tomato plants expressing the tomato yellow leaf curl capsid protein are resistant to the virus. *Biotechnology* 12:500–504
- Lawrence SD, NG Novak (2006). Expression of poplar chitinase in tomato leads to inhibition of development in Colorado potato beetle. *Biotechnology Lett* 28:593–599
- Lee JT, V Prasad, PT Yang, JF Wu, TH David Ho, YY Charng, MT Chan (2003). Expression of *Arabidopsis* CBF1 regulated by an ABA/stress-inducible promoter in transgenic tomato confers stress tolerance without affecting yield. *Plant Cell Environ* 26:1181–1190
- Lee TJ, DP Coyne, TE Clemente, A Mitra (2002). Partial resistance to bacterial wilt in transgenic tomato plants expressing antibacterial lactoferrin gene. J Amer Soc Hortic Sci 127:158–164
- Li Y, B Zhu, W Xu, H Zhu, A Chen, Y Xie, Y Shao, Y Luo (2007). LeERF1 positively modulated ethylene triple response on etiolated seedling, plant development and fruit ripening and softening in tomato. *Plant Cell Rep* 26:1999–2008
- Lim S, LM Cortina, VJ Magley (2008). Personal and workgroup incivility: Impact on work and health outcomes. J Appl Psychol 93:95–107
- Lin WC, CF Lu, JW Wu, ML Cheng, YM Lin, NS Yang, CP Cheng (2004). Transgenic tomato plants expressing the *Arabidopsis* NPR1 gene display enhanced resistance to a spectrum of fungal and bacterial diseases. *Trans Res* 13:567–581
- Lison P, I Rodrigo, V Conejero (2006). A novel function for the cathepsin D inhibitor in tomato. *Plant Physiol* 142:1329–1339
- Lorito M, SL Woo, IG Fernandez, G Colucci, GE Harman, JA Pintor-Toro, S Tuzun (1998). Genes from mycoparasitic fungi as a source for improving plant resistance to fungal pathogens. *Proc Natl Acad Sci* 95:7860–7865
- Maligeppagol M, GS Chandra, PM Navale, H Deepa, PR Rajeev, R Asokan, NK Kumar (2013). Anthocyanin enrichment of tomato (Solanum lycopersicum L.) fruit by metabolic engineering. Curr Sci 105:72–80
- McGarvey PB, J Hammond, MM Dienelt, CD Hooper, FZ Fu, B Dietzschold, H Koprowski, FH Michaels (1995). Expression of the rabies virus glycoprotein in transgenic tomatoes. *Biotechnology* 13:1484–1487
- Mehta RA, T Cassol, N Li, N Ali, AK Handa, AK Mattoo (2002). Engineered polyamine accumulation in tomato enhances phytonutrient content, juice quality and vine life. *Nat Biotechnology* 20:613–618
- Mishra KB, R Iannacone, A Petrozza, A Mishra, N Armentano, GL Vecchia, L Nedbal (2012). Engineered drought tolerance in tomato plants is reflected in chlorophyll fluorescence emission. *Plant Sci* 182:79–86
- Moon H, AM Callahan (2004). Developmental regulation of peach ACC oxidase promoter–GUS fusions in transgenic tomato fruits. J Exp Bot 55:1519–1528
- Morgan MJ, S Osorio, B Gehl, CJ Baxter, NJ Kruger, RG Ratcliffe, LJ Sweetlove (2013). Metabolic engineering of tomato fruit organic acid content guided by biochemical analysis of an introgression line. *Plant Physiol* 161:397–407

- Motoyoshi F, M Ugaki (1993). Production of transgenic tomato plants with specific TMV resistance. Jap Agric Res Quart 27:122-125
- Murphy J, E Sikora, K Lovins, M Andrianifahanana (1997). Transgenic tomato withstands CMV epidemic in North Alabama. *Highlights* Agric Res 44:3
- Nandhakumar P, VS Vasantha, P Veilumuthu, G Christopher (2020). 7, 8-Dihydroxyflavone, an effective natural product reduce *Ralstonia solanacearum* populations and control tomato bacterial wilt. *Ind J Agric Res* 54:731–737
- Nautiyal PC, M Shono, Y Egawa (2005). Enhanced thermotolerance of the vegetative part of MTsHSP transgenic tomato line. *Sci Hortic* 105:393–409
- Ni SQ, PH Lee, S Sung (2010a). The kinetics of nitrogen removal and biogas production in an anammox non-woven membrane reactor. *Bioresour Technol* 101:5767–5773
- Ni X, Z Tian, J Liu, B Song, J Li, X Shi, C Xie (2010b). StPUB17, a novel potato UND/PUB/ARM repeat type gene, is associated with late blight resistance and NaCl stress. *Plant Sci* 178:158–169
- Nishibayashi S, T Hayakawa, T Nakajima, M Suzuki, H Kaneko (1996). CMV protection in transgenic cucumber plants with an introduced CMV-O cp gene. *Appl Genet* 93:672–678
- Nunome T, F Fukumoto, F Terami, K Hanada, M Hirai (2002). Development of breeding materials of transgenic tomato plants with a truncated replicase gene of cucumber mosaic virus for resistance to the virus. *Breed Sci* 52:219–223
- Park YK, YH Kang (2004). Effects of single cells of carrot and radish on the fecal excretion properties, mineral absorption rate and structure of small intestine and colon in rats. J Kor Soc Food Sci Nutr 33:505–511
- Parvaiz K, S Yang, Y Hernandez, A Winter, A Turchanin, X Feng, K Müllen (2012). Nitrogen-doped graphene and its iron-based composite as efficient electrocatalysts for oxygen reduction reaction. ACS Nano 6:9541–9550
- Patade VY, D Khatri, M Kumari, A Grover, SM Gupta, Z Ahmed (2013). Cold tolerance in Osmotin transgenic tomato (*Solanum lycopersicum* L.) is associated with modulation in transcript abundance of stressresponsive genes. *SpringerPlus* 2:117
- Pimentel D, C Wilson, C McCullum, R Huang, P Dwen, J Flack, B Cliff (1997). Economic and environmental benefits of biodiversity. *BioScience* 47:747–757
- Powell AL, MS Kalamaki, PA Kurien, S Gurrieri, AB Bennett (2003). Simultaneous transgenic suppression of LePG and LeExp1 influences fruit texture and juice viscosity in a fresh market tomato variety. *J Agric Food Chem* 51:7450–7455
- Qaim M (2016). Genetically Modified Crops and Agricultural Development. In: Palgrave Studies in Agricultural Economics and Food Policy. Springer
- Rai AC, M Singh, K Shah (2013). Engineering drought-tolerant tomato plants over-expressing BcZAT12 gene encoding a C2H2 zinc finger transcription factor. *Photochemistry* 85:44–50
- Raj SK, R Singh, SK Pandey, BP Singh (2005). Agrobacterium-mediated tomato transformation and regeneration of transgenic lines expressing Tomato leaf curl virus coat protein gene for resistance against TLCV infection. Curr Sci 88:1674–1679
- Rhim SL, HJ Cho, BD Kim, W Schnetter, K Geider (1995). Development of insect resistance in tomato plants expressing the δ-endotoxin gene of *Bacillus thuringiensis* subspp. *tenebrionis*. *Mol Breed* 1:229–236
- Rigaud N (2008). Biotechnology: Ethical and social debates. In: OECD International Futures Project on "The Bioeconomy to 2030", pp:1–89
- Romagnano JF (2008). Ethylene Synthesis and Sensitivity in Crop Plants. Ph.D. Dissertation.
- Rosati JA (2000). The power of human cognition in the study of world politics. *Intl Stud Rev* 2:45–75
- Ruma D, MS Dhaliwal, A Kaur, SS Gosal (2009). Transformation of tomato using biolistic gun for transient expression of the β glucuronidase gene. *Ind J Biotechnol* 8:363–369

- Schaefer SC, K Gasic, B Cammue, W Broekaert, EJMV Damme, WJ Peumans, SS Korban (2005). Enhanced resistance to early blight in transgenic tomato lines expressing heterologous plant defense genes. *Planta* 5:858–866
- Seong ES, KH Baek, SK Oh, SH Jo, SY Yi, JM Park, YH Joung, S Lee, HS Cho, D Choi (2007). Induction of enhanced tolerance to cold stress and disease by over-expression of the pepper CAPIF1 gene in tomato. *Physiol Plant* 129:555–566
- Singh U, PK Patel, AK Singh, V Tiwari, R Kumar, N Rai, B Singh (2015). Screening of tomato genotypes under high temperature stress for reproductive traits. Veg Sci 42:52–55
- Statistica (2021). Vegetables: Statistics & facts. Available at: https://www.statista.com/topics/1611/vegetables/https://www.statista .com/topics/1611/vegetables/. (Accessed on: 1st November 2021)
- Stommel JR, ME Tousignant, T Wai, R Pasini, JM Kaper (1998). Viral satellite RNA expression in transgenic tomato confers field tolerance to cucumber mosaic virus. *Plant Dis* 82:391–396
- Tabei Y, S Kitade, Y Nishizawa, N Kikuchi, T Kayano, T Hibi, K Akutsu (1998). Transgenic cucumber plants harboring a rice chitinase gene exhibit enhanced resistance to gray mold (*Botrytis cinerea*). *Plant Cell Rep* 17:159–164
- Tabaeizadeh Z, Z Agharbaoui, H Harrak, V Poysa (1999). Transgenic tomato plants expressing a Lycopersicon chilense chitinase gene demonstrated improved resistance to Verticillium dahliae race 2. Plant Cell Rep 19:197–202
- Tang X, M Xie, YJ Kim, J Zhou, DF Klessig, GB Martin (1999). Overexpression of *Pto* activates defense responses and confers broad resistance. *Plant Cell* 1:15–29
- Tarafdar A, M Kamle, A Prakash, JC Padaria (2014). Transgenic plants: Issues and future prospects. *Biotechnology* 2:1–47
- Thakur BR, RK Singh, DM Tieman, AK Handa (1996). Tomato product quality from transgenic fruits with reduced pectin methylesterase. J Food Sci 61:85–87
- Thomzik JE, K Stenzel, R Stocker, PH Schreier, R Hain, DJ Stahl (1997). Synthesis of a grapevine phytoalexin in transgenic tomatoes (*Lycopersicon esculentum* mill.) conditions resistance against *Phytophthora infestans. Physiol Mol Plant Pathol* 51:265–278
- Vasileva VH, NS Dinev (2021). Mineral content and quality parameters of tomato fruits as affected by different potassium fertilization treatments and cultivar specifics. *Ind J Agric Res* 55:169–174
- Vegetable Statistics (2021). Vegetable Statistics. Available at: https://iivr.icar.gov.in/sites/default/files/Technical%20Bulletins/Vege table%20Statistics%20Final.pdfhttps://iivr.icar.gov.in/sites/default/fil es/Technical%20Bulletins/Vegetable%20Statistics%20Final.pdf. (Accessed on: 1st November 2021)

- Vidya CSS, M Manoharan, CTR Kumar, HS Savithri, GL Sita (2000). Agrobacterium-mediated transformation of tomato (Lycopersicon esculentum var. Pusa ruby) with coat-protein gene of Physalis mottle tymovirus. J Plant Physiol 156:106–110
- Villani ME, P Roggero, O Bitti, E Benvenuto, R Franconi (2005). Immunomodulation of cucumber mosaic virus infection by intrabodies selected *in vitro* from a stable single-framework phage display library. *Plant Mol Biol* 58:305–316
- Viveros MFÁ, C Inostroza-Blancheteau, T Timmermann, M González, P Arce-Johnson (2013). Overexpression of GlyI and GlyII genes in transgenic tomato (*Solanum lycopersicum* Mill.) plants confers salt tolerance by decreasing oxidative stress. *Mol Biol Rep* 40:3281–3290
- Vu T, NR Choudhury, SK Mukherjee (2013). Transgenic tomato plants expressing artificial microRNAs for silencing the pre-coat and coat proteins of a begomovirus, tomato leaf curl New Delhi virus, show tolerance to virus infection. *Vir Res* 172:35–45
- Wang AY, BM Wisniewski, CR Meilan, AM Cui, AL Fuchigami (2006). Transgenic tomato (*Lycopersicon esculentum*) overexpressing cAPX exhibits enhanced tolerance to UV-B and heat stress. *J Appl Hortic* 8:87–90
- Wang BQ, QF Zhang, JH Liu, GH Li (2011). Overexpression of PtADC confers enhanced dehydration and drought tolerance in transgenic tobacco and tomato: Effect on ROS elimination. *Biochem Biophys Res Commun* 413:10–16
- Wang TW, CG Zhang, W Wu, LM Nowack, E Madey, JE Thompson (2005). Antisense suppression of deoxyhypusine synthase in tomato delays fruit softening and alters growth and development. *Plant Physiol* 138:1372–1382
- Whitham S, S McCormick, B Baker (1996). The N gene of tobacco confers resistance to tobacco mosaic virus in transgenic tomato. *Proc Natl* Acad Sci 93:8776–8781
- Xiong AS, QH Yao, RH Peng, X Li, PL Han, HQ Fan (2005). Different effects on ACC oxidase gene silencing triggered by RNA interference in transgenic tomato. *Plant Cell Rep* 23:639–646
- Xue B, C Gonsalves, R Provvidenti, JL Slightom, M Fuchs, D Gonsalves (1994). Development of transgenic tomato expressing a high level of resistance to cucumber mosaic virus strains of subgroups I and II. *Plant Dis* 78:1038–1041
- Zhang H, M Liu, Y Li, Y Zhao, H He, G Yang, C Zheng (2010). Oral immunogenicity and protective efficacy in mice of a carrot-derived vaccine candidate expressing UreB subunit against Helicobacter pylori. *Protein Expr Purif* 69:127–131
- Zhang HX, E Blumwald (2001). Transgenic salt-tolerant tomato plants accumulate salt in foliage but not in fruit. *Nat Biotechnol* 19:765–768